


Monthly Combined Report

Keyword: vm

Time zone: Asia/Tokyo

Monthly Availability Chart



Monthly Availability Summary Table

Host	Service	OK	Scheduled Outage	Unscheduled Outage
bob	TCP/IP - LAN	99.998 %	0.000 %	0.002 %

OK: % of time in ok, warn or unknown states

Scheduled Outage: % of time in a critical state where scheduled downtime has been marked Unscheduled Outage: % of time in a critical state where no scheduled downtime has been marked

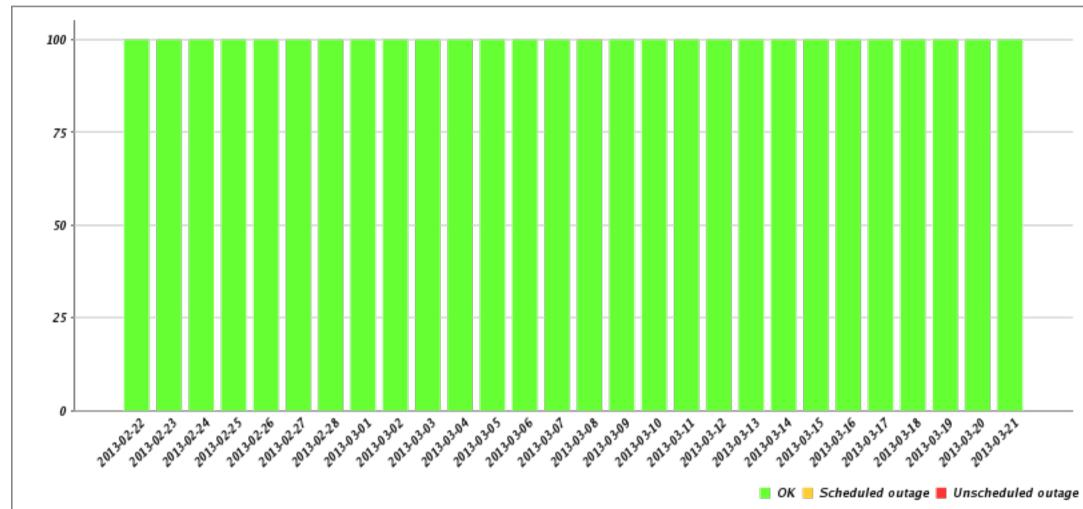
Monthly Performance Summary Table

Host	Service	Metric	Average value
bob	TCP/IP - LAN	losspct	0.000
bob	TCP/IP - LAN	rta	0.001

Daily Breakdown And Performance Graphs

Hostname: bob

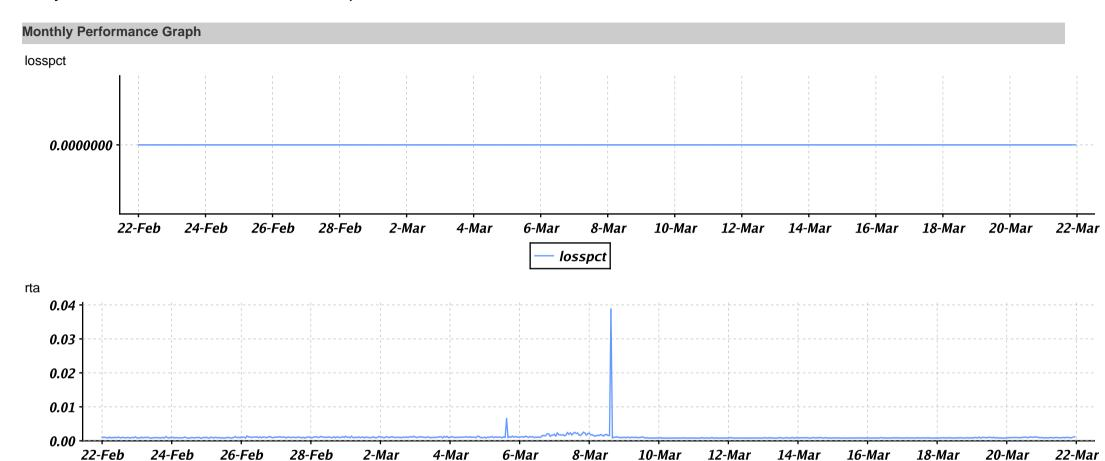
Service: TCP/IP - LAN



Daily Breakdown And Performance Graphs

Events			
Date / Time	Status	Type	Information
2013-03-08 15:06:03.0	CRITICAL	SOFT	PING CRITICAL - Packet loss = 0%, RTA = 489.27 ms
2013-03-08 15:07:03.0	OK	HARD	PING OK - Packet loss = 0%, RTA = 0.79 ms

Daily Breakdown And Performance Graphs



rta